



PRESIDENT'S MESSAGE

We couldn't have ever imagined that 2020 would be a year-long hardship for our District, our city and the world, but we've learned to "pivot" and work through the challenges that the COVID-19 pandemic has presented.

As one of more than 20 business districts in Houston, we are fortunate to remain standing with a positive outlook for 2021. Many businesses in the District continue to thrive, helping to drive business to and from the area – retail and services to nearby residents and employees and packaged

goods from distribution centers to the region.



In 2020, the North Houston District's property value summed up to \$2.6 billion, up 5% over the previous year. Our year-end assessments (from local commercial property owners) and other revenue totaled to \$5.2 million with nearly \$1 million in reserves for future projects. Here's a year-end snapshot of these dollars at work as part of our mission to make north Houston more appealing, safe and accessible.

Greg Simpson

President, North Houston District







OUR MISSION

Attracting the best in commercial & residential life to our appealing, safe, accessible & green activity center

DISTRICT PROFILE

1,473
Commercial
Properties

4,500Businesses

57,000 Employees

Assessed Value = \$2.8 Billion Up \$1.7 Billion from 1991





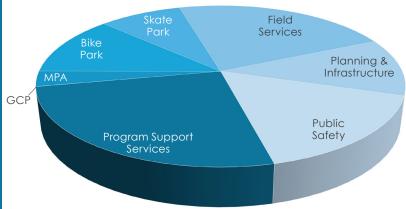


FINANCIAL SNAPSHOT

FY2020 REVENUES

TOTAL	\$5,237,603
Other	\$6,509
TIRZ Funds for Skate & Bike Park Mgmt	\$1,070,000
Penalties & Interest	\$27,179
Assessments	.\$4,133,915

FY2020 EXPENDITURES



,182,415 \$451,947 6629,630 \$161,677 \$1,500 355,791
\$451,947 \$629,630 \$161,677
\$451,947 \$629,630
\$451,947
,182,415
100 415
608,239
855,145

OTAL \$5,246,344

APPEALING & GREEN

357

Graffiti Removal 60 miles

Street Sweeping 4,378

Bandit Sign Abatement

1,250 yd³

Trash Removal (debris, litter, illegal dumping)

\$425,000

Rankin Road Gateway Improvement Project















SAFE

100

HPD Police Officers in the District

12

Pedestrian Lighting Upgrades

>1,200

Apartment Resident Engagements


5

Harris County Sheriff's Office-NHD Task Force Deputies 350

Burglary of Motor Vehicle Inspections Conducted

ACCESSIBLE

PROJECTS



Houston Area Galveston Council (HGAC) Livable Centers Study

Created the groundwork for future implementation projects that include walkable, mixed-use places, provide enhanced transportation options, improve environmental quality, and promote economic development.

Estimated Value: \$218,000

Street Panel Repairs

These improvements made it easier for pedestrians and commuters to travel on one of the District's busiest thoroughfares.





Value: \$55,000











The goals of the North Houston / Greenspoint Livable Centers Study represent a long-term vision for the project area with the intent to create a better place for the residents, workers, and visitors. The goals were based on existing conditions and identifying the gaps, the work in progress, and building on the District's strengths.

2020 HIGHLIGHTS

Partnerships: The YMCA of Greater Houston, the Houston Food Bank and other partners joined forces to distribute healthy foods to more than 500,000 north Houston residents at the North Houston Skate Park.



Greenspoint staging a comeback as new businesses move in

Longtime residents are hopeful but fear they won't be seeing any returns on investments

By R.A. Schuetz

In the north Houston neighborhood of Greenspolin, robots scoot through a new \$156 million Amazonda Chouse processing the million Amazonda Chouse processing through the control of the processing the control of the processing the control of the processing and distribution center, its first new American plant in more than a decade. Cyclists swoosh along the banked bends of the \$256 million Rockstar finergy files Park, which opened in August and will host the UCI BMX World Championships in May. Hilton is in the

midst of a \$35 million renovation of its hotel on Greenspoint Drive.

Name brands from around the country have pumped hundreds of millions of dollars into a neighborhood where nearly half the residents earn less than \$25,000 a year. Local leaders see hope for a comeback for Greenspoint, which since the 1990-sh has struggled with a reputation for crime and a delining office market.

"There certainly is a stigma to Greenspoint," said Richard Sluter, general manager of the Hillon Houston North. "As Exxon has left and The Woodlands has grown in

The Hilton Houston North hotel is undergoing a \$35 million renovation as the Greenspoint area attracts new industries.

is own right, a lot of our business has moved to other locations. We're looking forward to welcoming them back."

Others wonder how much Greenspoint's residents will benefit from the money flowing into the neighborhood. Amazon declined to say how many of the 1,500 employees at its warehouse there live in the area, and it's unclear whether of coa-Cola will make new hires for its plant, which will consolidate workers from existing Houston area facilities, all of which are planned to shurfer coming into Greenspoint," said Rev. E.A. Deckad of Green louse International Church, which is planning a job. Greenspoint continues on Ats

American Planning Association - Texas Chapter 2020 Urban Design Gold Award North Houston Livable Centers Study





PRSA Houston 2020 Bronze **Excalibur Award** Tactical - Brochure Category







2021

JANUARY

Sun	Mon	Tue	Wed	Thu	Fri	Sat
					1	2
3	4	5	6	7	8	9
10	11	12	13	14	15	16
17	18	19	20	21	22	23
24	25	26	27	28	29	30
31						

FEBRUARY

Sun	Mon	Tue	Wed	Thu	Fri	Sat
	1	2	3	4	5	6
7	8	9	10	11	12	13
14	15	16	17	18	19	20
21	22	23	24	25	26	27
28						

MARCH

Sun	Mon	Tue	Wed	Thu	Fri	Sat
	8	9		11	12	13
21	15 22 29	23	24			

APRIL

Sun	Mon	Tue	Wed	Thu	Fri	Sat
				1	2	3
4	5	6	7	8	9	10
11	12	13	14	15	16	17
18	19	20	21	22	23	24
25	26	27	28	29	30	

MAY

Sun	Mon	Tue	Wed	Thu	Fri	Sat
						1
2	3	4	5	6	7	8
9	10	11	12	13	14	15
16	17	18	19	20	21	22
23	24	25	26	27	28	29
30	31					

JUNE

0			_	I	T1		٠.
Sui	n	Mon	Tue	Wed	Thu	ŀrı	Sat
			1	2	3	4	5
	6	7	8	9	10	11	12
13	3	14	15	16	17	18	19
20	0	21	22	23	24	25	26
2	7	28	29	30			

JULY

Sun	Mon	Tue	Wed	Thu	Fri	Sat
				1	2	3
4	5	6	7	8	9	10
11	12	13	14	15	16	17
18	19	20	21	22	23	24
	26					

AUGUST

Sun	Mon	Tue	Wed	Thu	Fri	Sat
1	2	3	4	5	6	7
8	9	10	11	12	13	14
15	16	17	18	19	20	21
22	23	24	25	26	27	28
29	30	31				

SEPTEMBER

Sun	Mon	Tue	Wed	Thu	Fri	Sat
			1	2	3	4
5	6	7	8	9	10	11
12	13	14	15	16	17	18
19	20	21	22	23	24	25
26	27	28	29	30		

OCTOBER

Sun	Mon	Tue	Wed	Thu	Fri	Sat
					1	2
3	4	5	6	7	8	9
10	11	12	13	14	15	16
17	18	19	20	21	22	23
24	25	26	27	28	29	30
31						

NOVEMBER

Sun	Mon	Tue	Wed	Thu	Fri	Sat
	1	2	3	4	5	6
7	8	9	10	11	12	13
14	15	16	17	18	19	20
21	22	23	24	25	26	27
28	29	30				

DECEMBER

Sun	Mon	Tue	Wed	Thu	Fri	Sat
			1	2	3	4
5	6	7	8	9	10	11
12	13	14	15	16	17	18
19	20	21	22	23	24	25
26	27	28	29	30	31	

Board of Directors meetings. Open to the public.